

# John Carroll University CIRP Freshman Survey 2014 Results

Higher Education Research Institute, University of California at Los Angeles

R

U

N

R

S

Y

н

 $\cap$ 

N

# The First Year is Important...



The CIRP Freshman Survey (TFS) collects important information on what incoming students are like before they experience college. Key sections of the survey examine:

- College admissions decisions
- Financing college
- High school experiences and behaviors
- Knowledge, skills and abilities
- Expectations for college-major and career
- Expectations for college life

JOHN CARROLL UNIVERSITY

## Table of Contents

### **Demographics**

Sex and Race/Ethnicity Distance from Home Type of High School

### **College Admissions Decisions**

College Applications Accepted/Attending First Choice Reasons for Attending College Reasons for Attending <u>This</u> College

### Financing College

Economic Situation Educational Expenses Ability to Finance Education

Ν

### Knowledge, Skills and Abilities

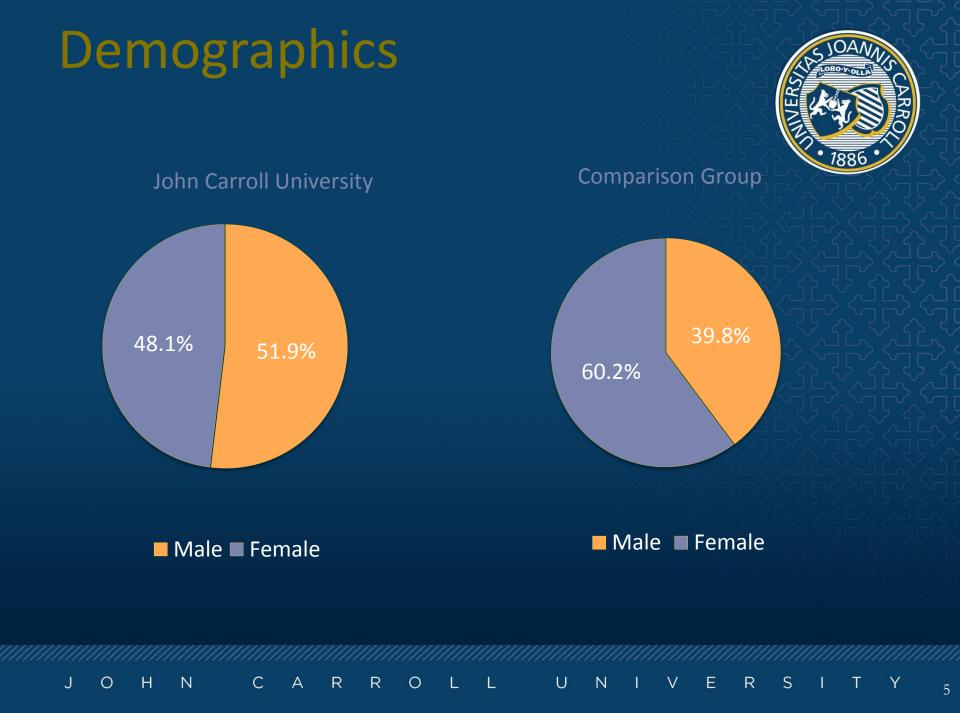
High School Experience

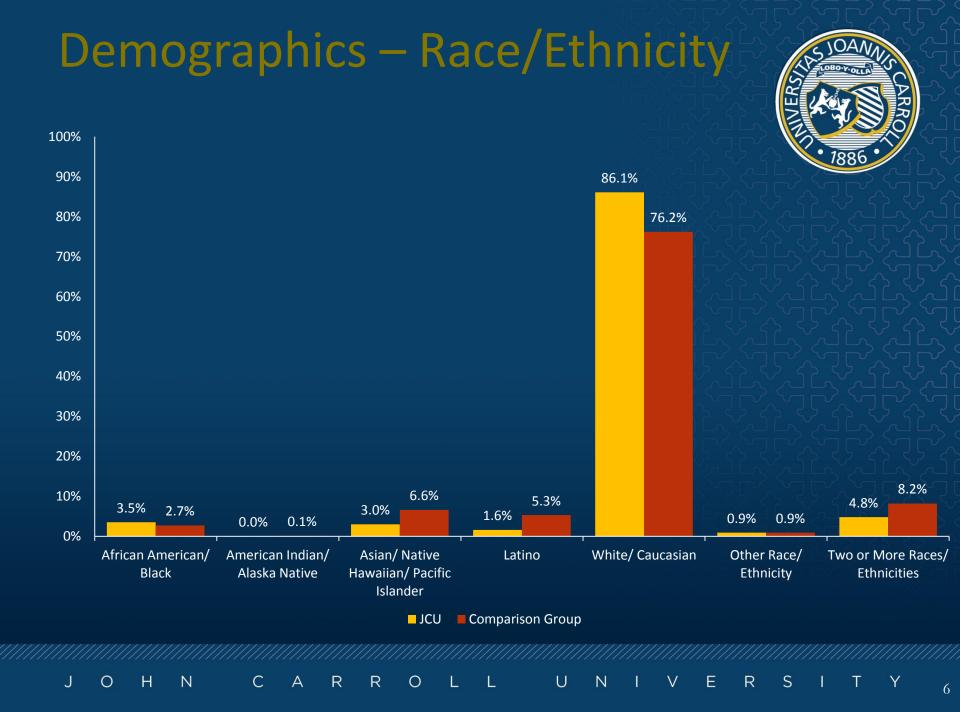
Academic Preparation Habits of Mind Construct Pluralistic Orientation Academic Self-Concept Civic Engagement Health and Wellness

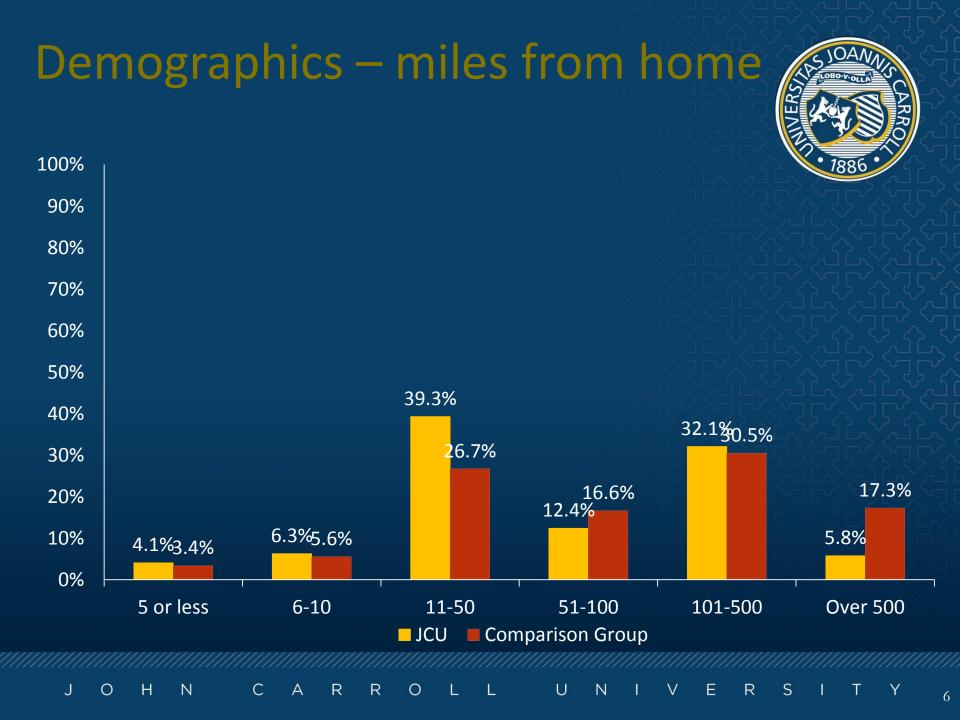
### **Expectations for College- Major and Career**

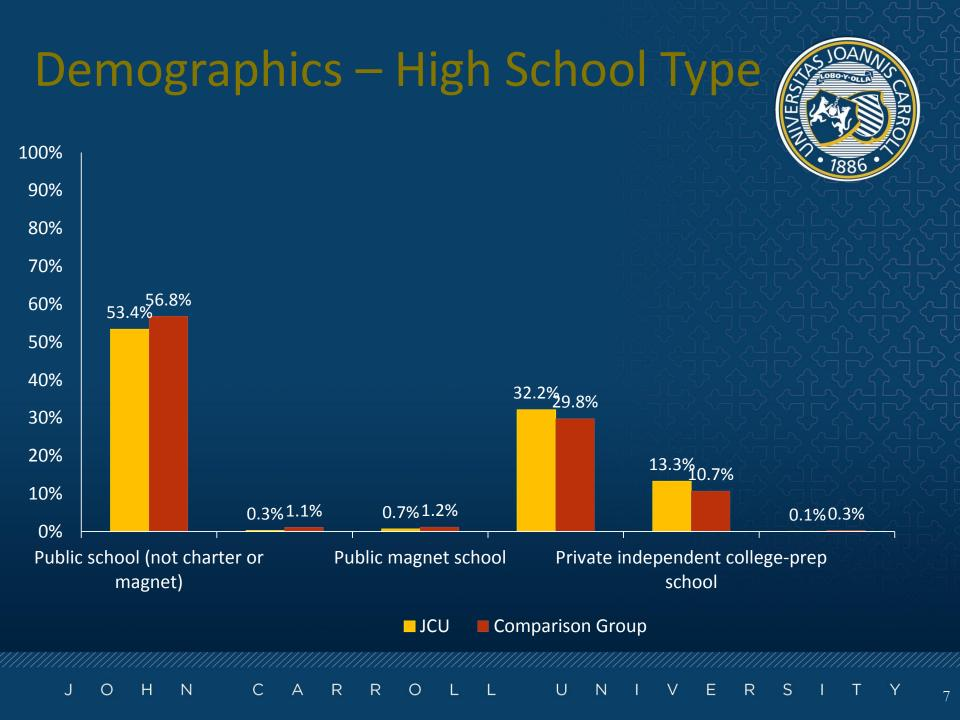
Expectations for College Life













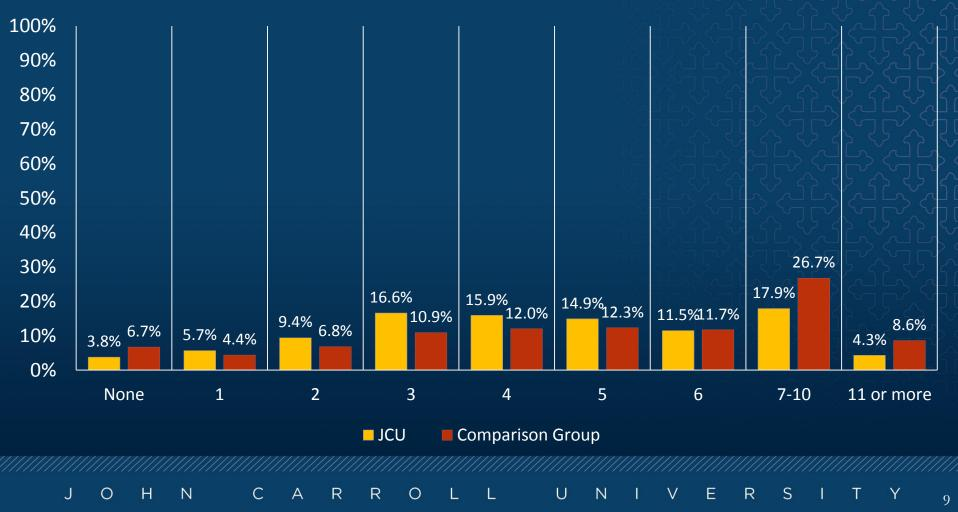
### **College Admissions Decisions**

Many factors impact incoming students' college choice, including the benefits they see in attending college and considerations about which specific college to attend.

### **College Admissions Decisions**



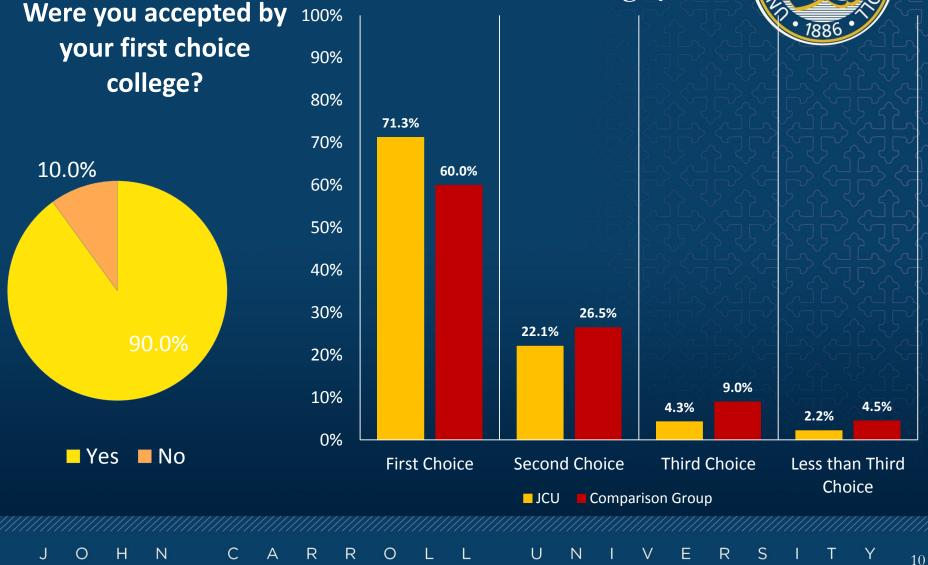
To how many colleges <u>other than this one</u> did you apply for admission this year?



### **College Acceptance**

Is this college your ...

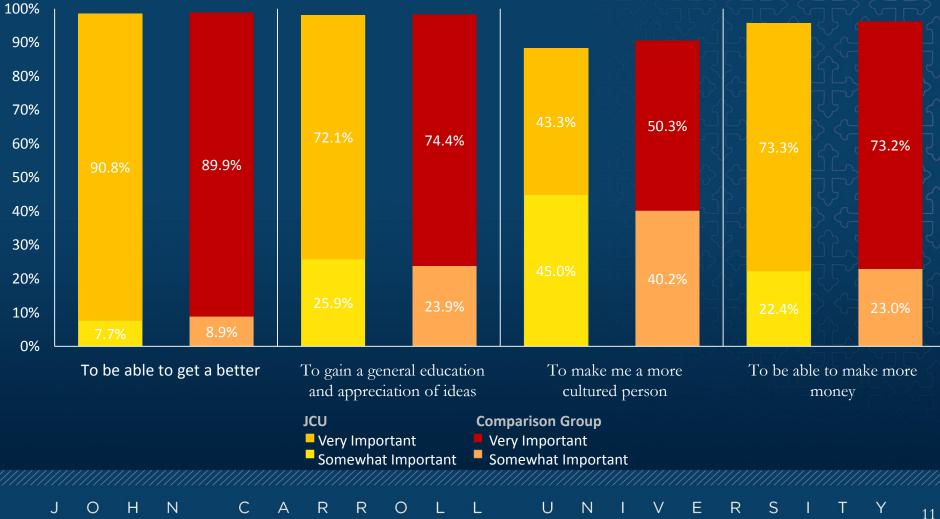




### **College Choice**



# In deciding to *go to college*, how important to you was each of the following reasons?



### College Choice

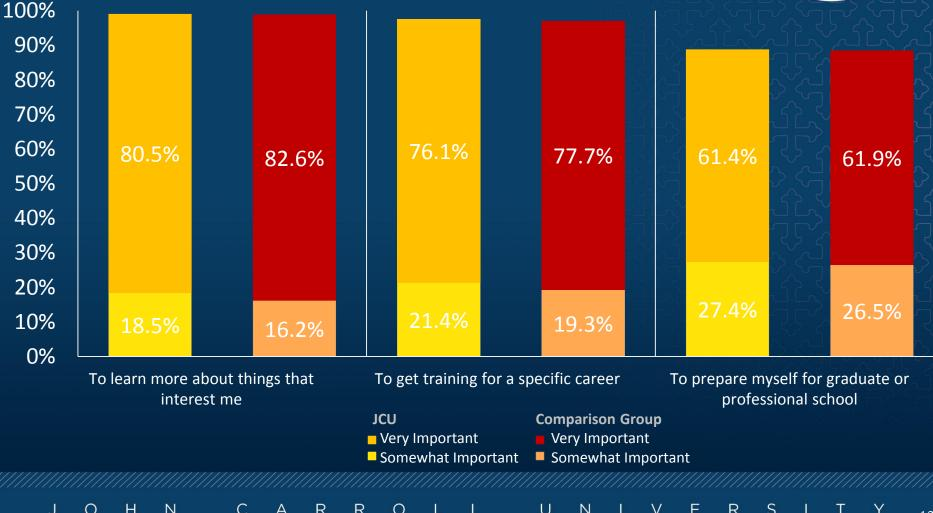
н

 $\cap$ 

N



### In deciding to go to college, how important to you was each of the following reasons?



N

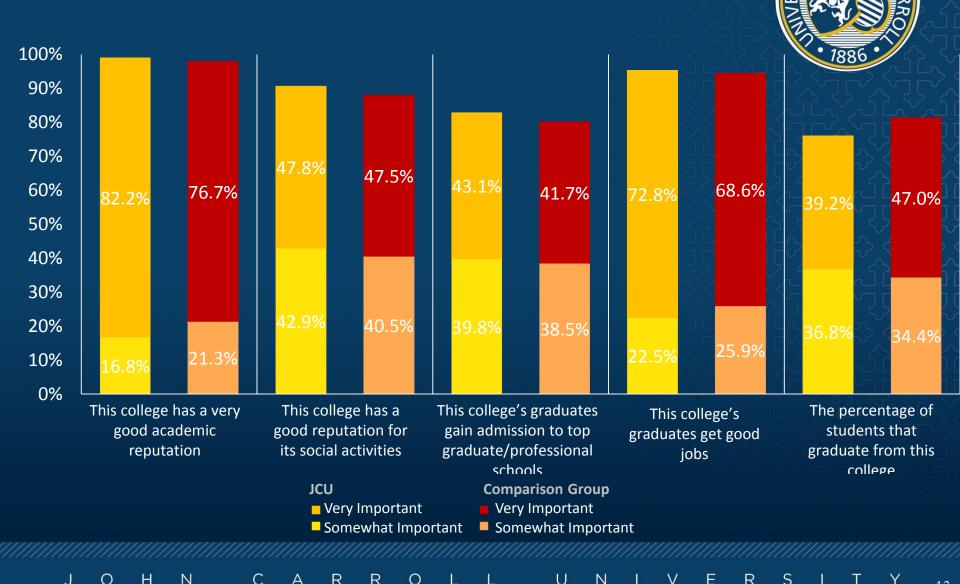
R

F

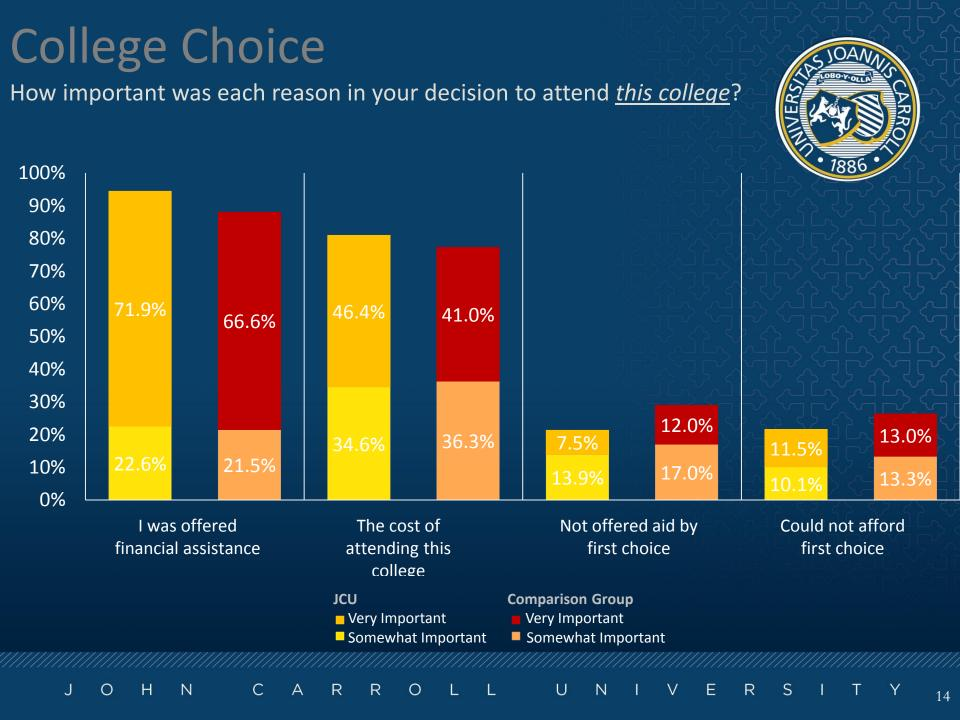
S

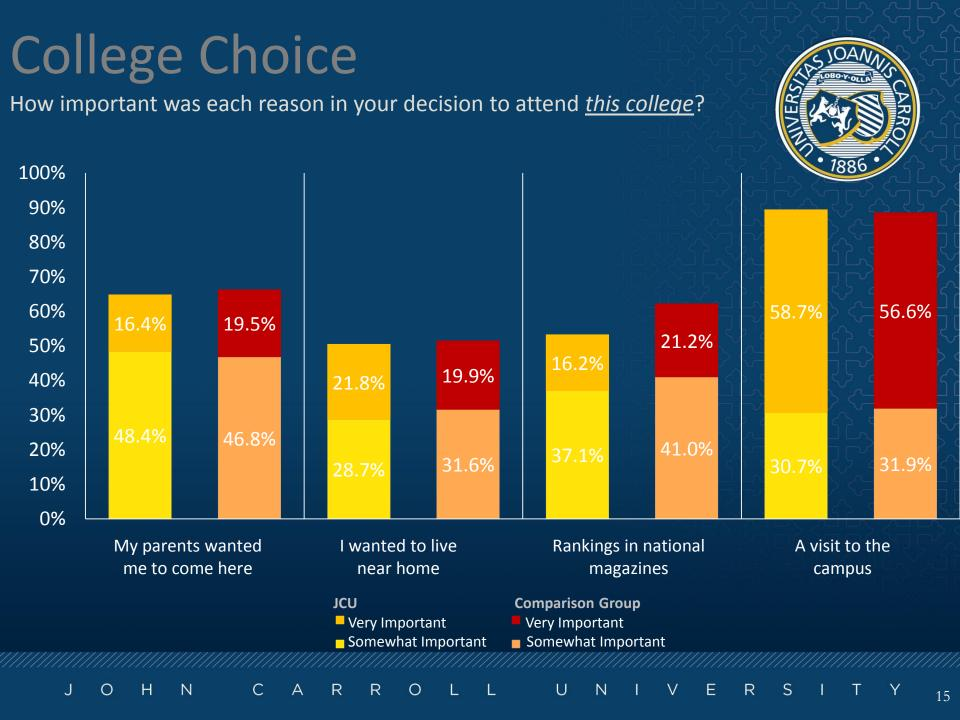
### College Choice

How important was each reason in your decision to attend *this college*?



R S







R

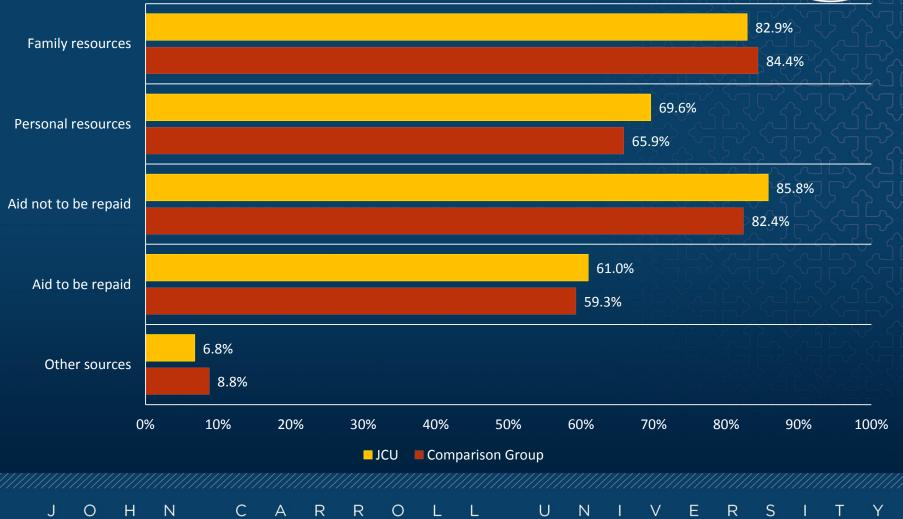
### **Financing College**

Economic factors play an important role in students' decisions about college.

### **Financing College**

The percentage of students with at least some funds from these various sources.

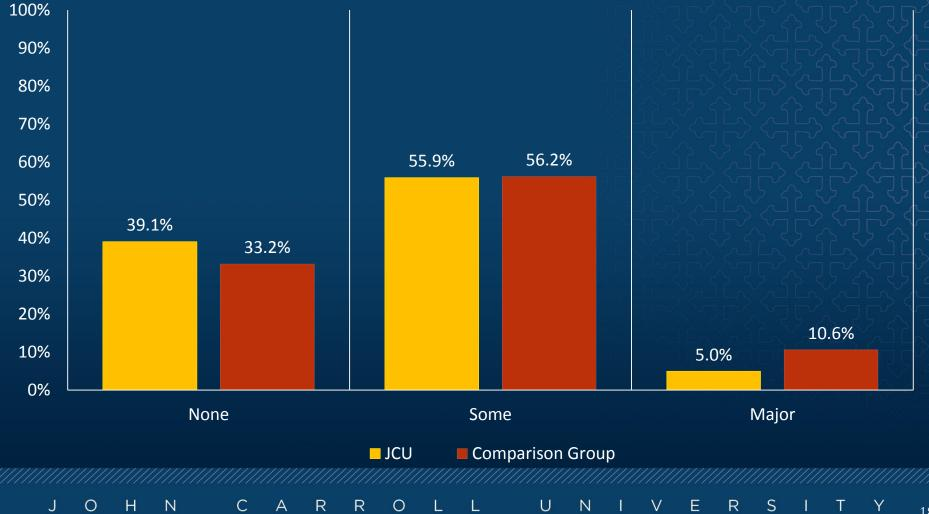




### **Financing College**

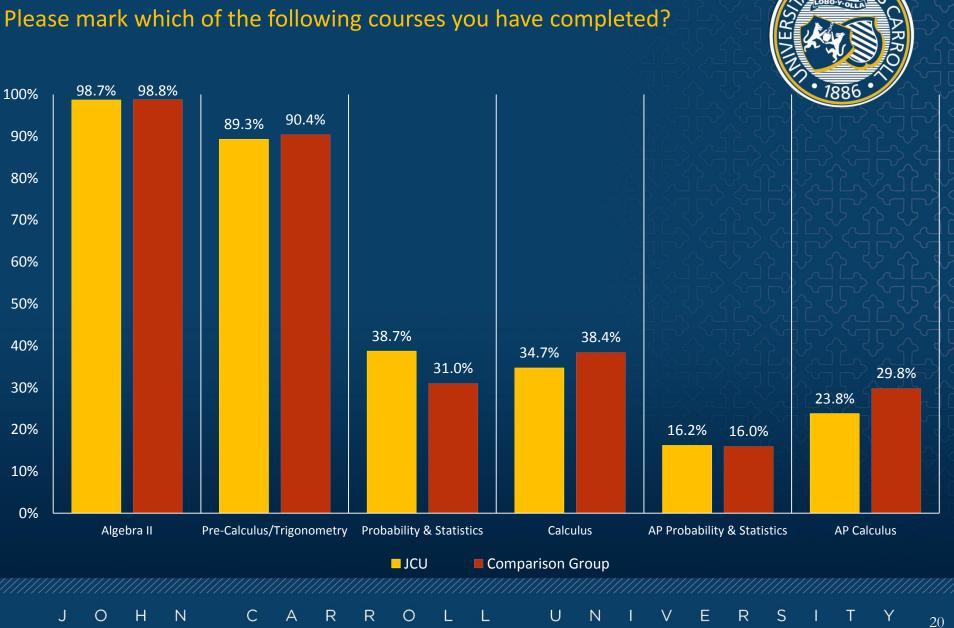
Do you have any concern about your ability to finance your college education?

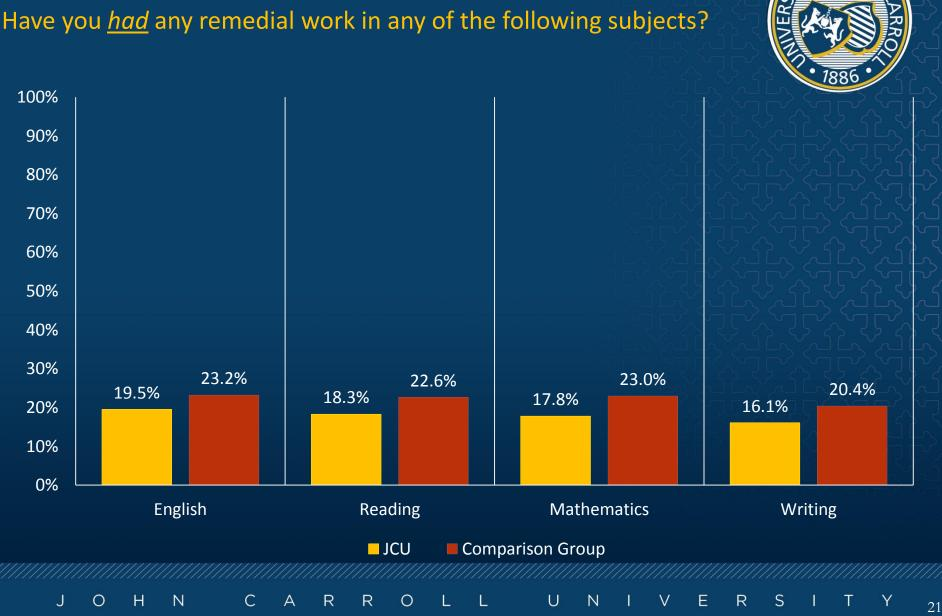






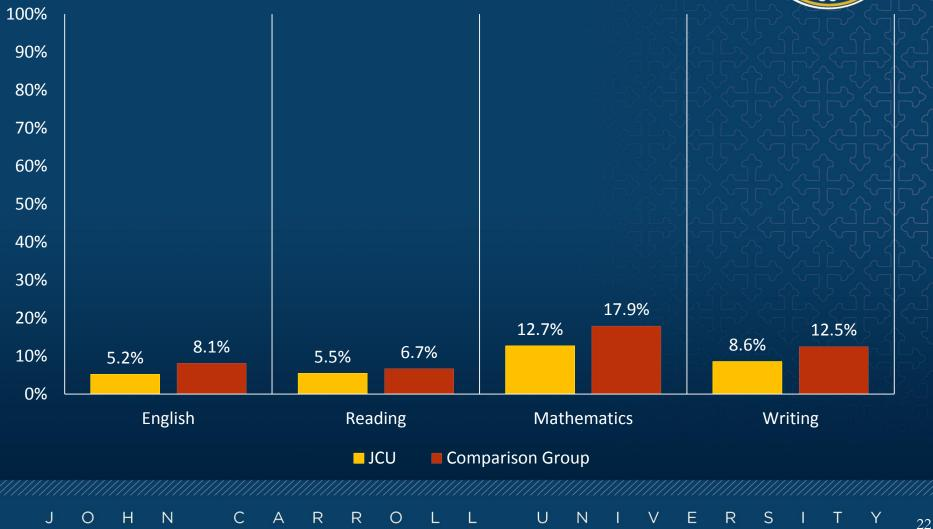
Understanding students' established behaviors in high school helps foster skills, knowledge and abilities in the curriculum and co-curriculum.





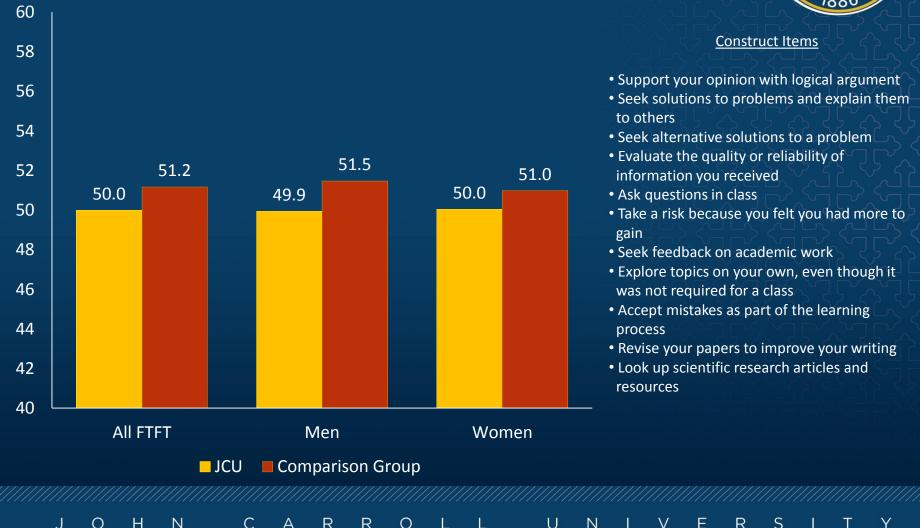
Do you feel you will need any remedial work in any of the following subjects?





### Habits of Mind

Habits of Mind is a unified measure of the behaviors and traits associated with academic success. These learning behaviors are seen as the foundation for lifelong learning.



S JOANNYS CARRO

### **Pluralistic Orientation**

 $\cap$ 

н

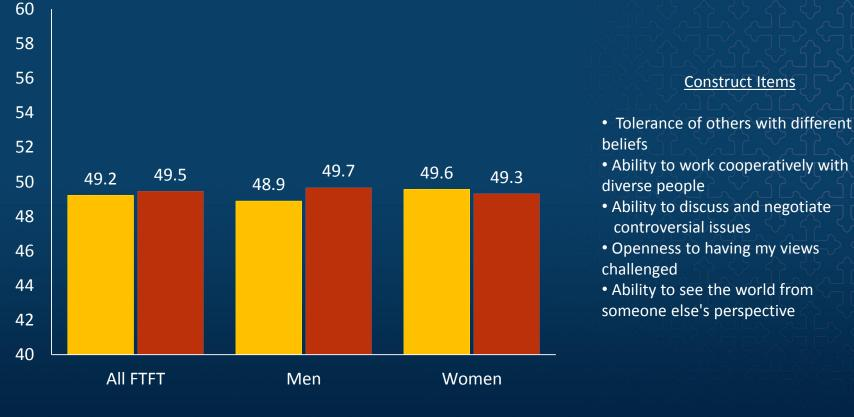
N

С

Δ

*Pluralistic Orientation* measures skills and dispositions appropriate for living and working in a diverse society.





U

N

E

R

S

#### JCU Comparison Group

R

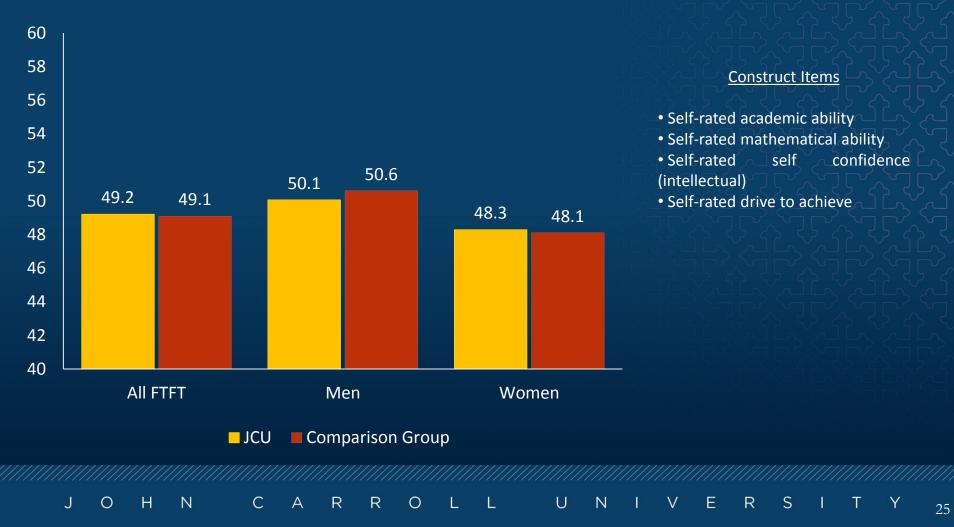
R

2.4

### Academic Self-Concept

Self-awareness and confidence in academic environments help students learn by encouraging their intellectual inquiry. *Academic Self-Concept* is a unified measure of students' beliefs about their abilities and confidence in academic environments.





### **Civic Engagement**

 $\cap$ 

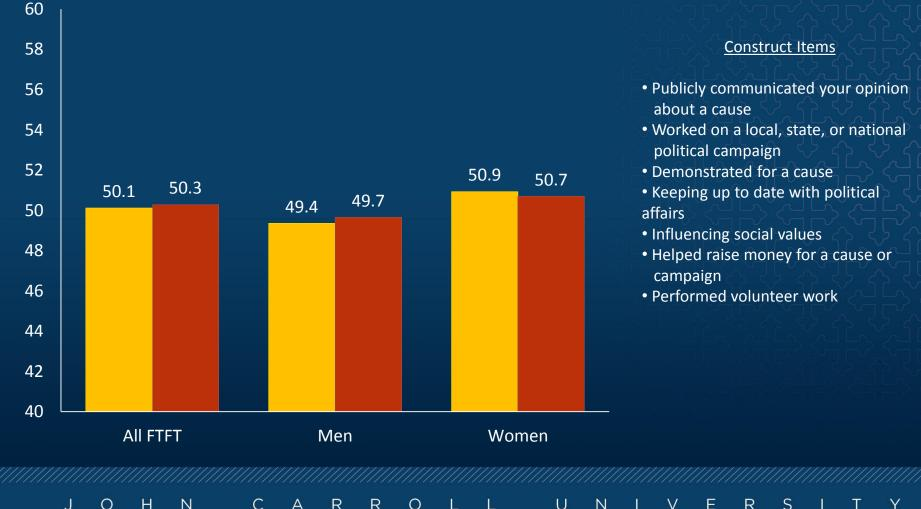
н

Engaged citizens are a critical element in the functioning of our democratic society. Civic Engagement measures the extent to which students are motivated and involved in civic, electoral and political activities.

R

R





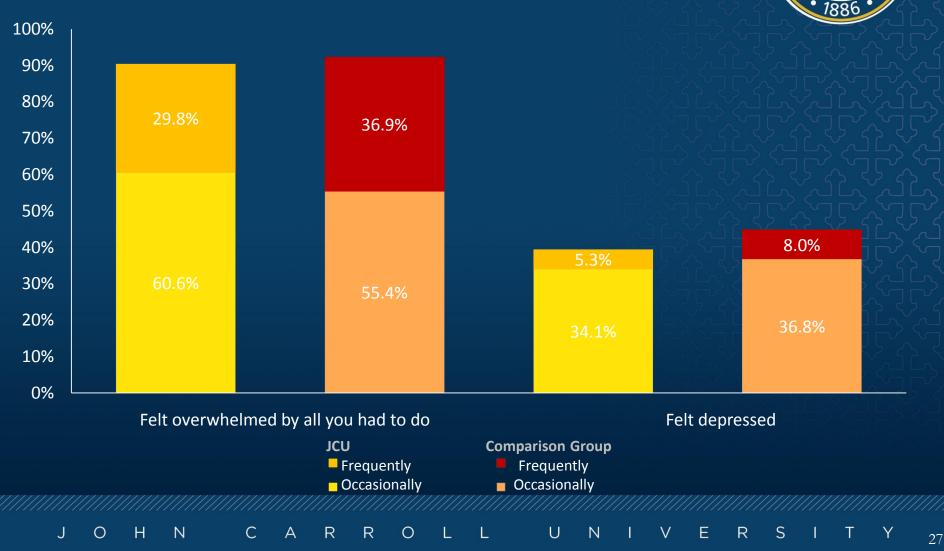
N

F

S

### Health and Wellness

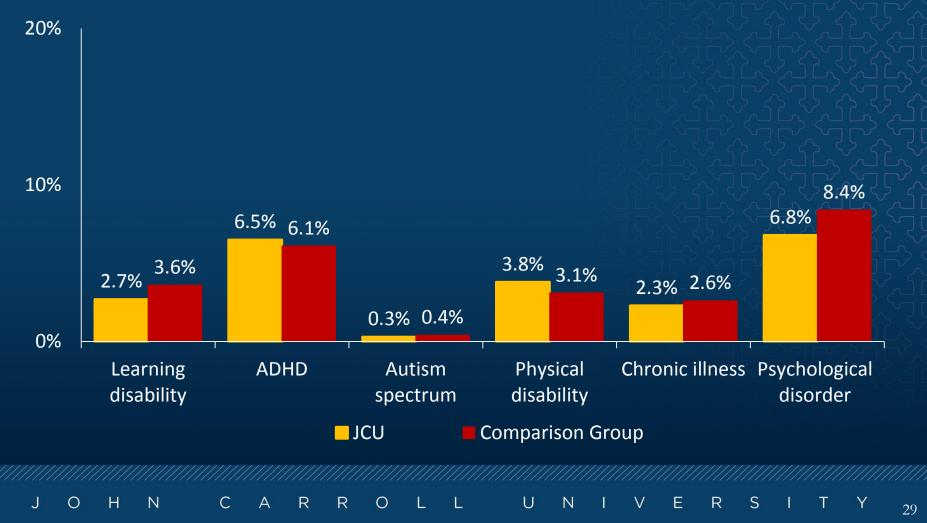
Students' physical and emotional well-being can affect many important aspects of the student experience including academic performance and persistence. These items gauge student behaviors, attitudes and experiences related to health and wellness.



# Health and Wellness

Do you have any of the following disabilities or medical conditions?

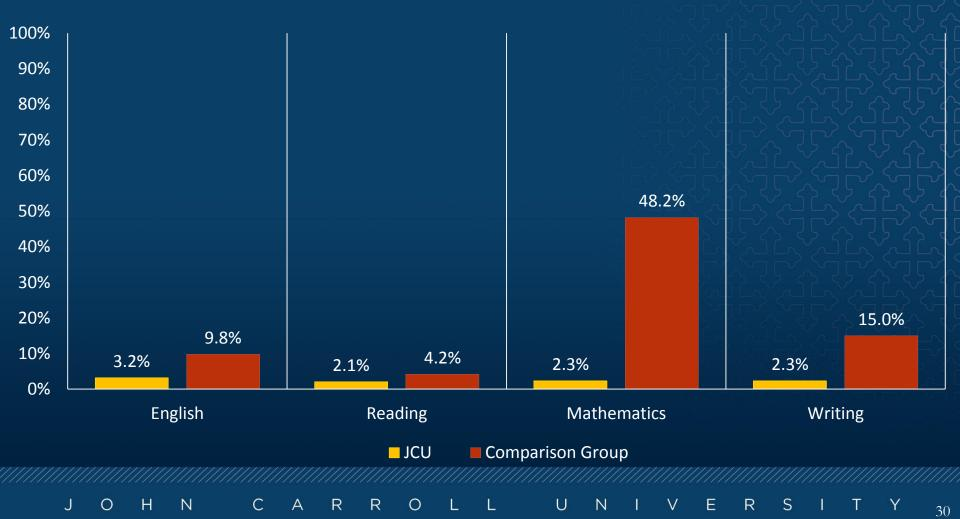




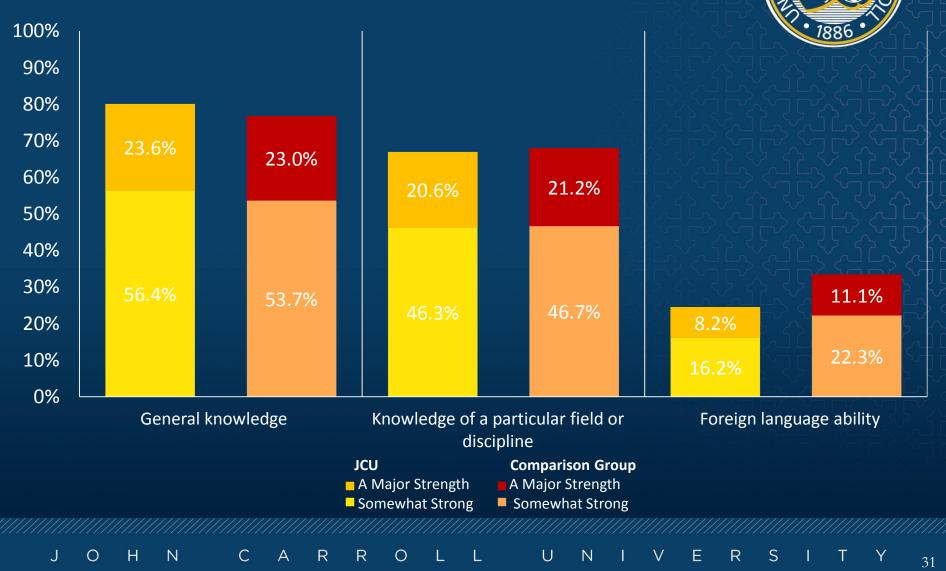


These items illustrate students' views of their academic skills and abilities.

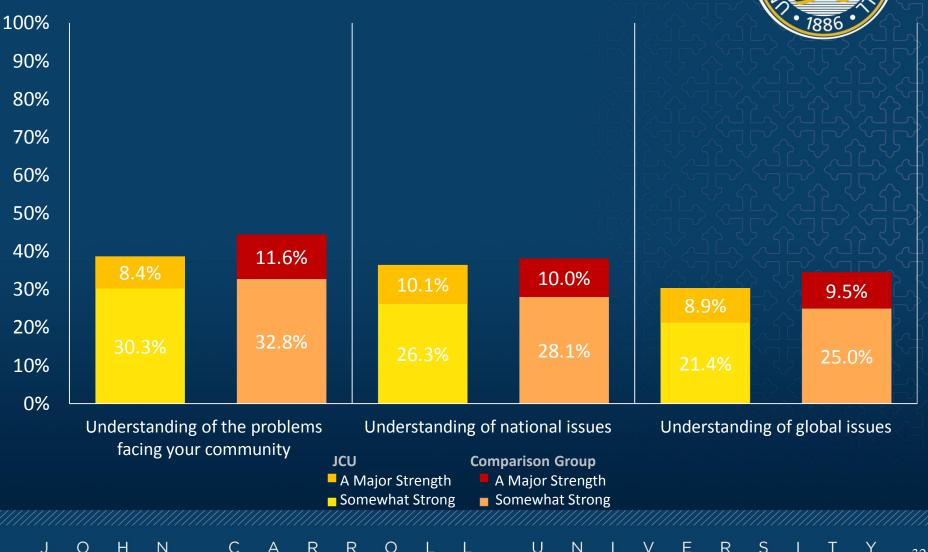
At this institution, which course placement tests have you taken in the following subject areas:



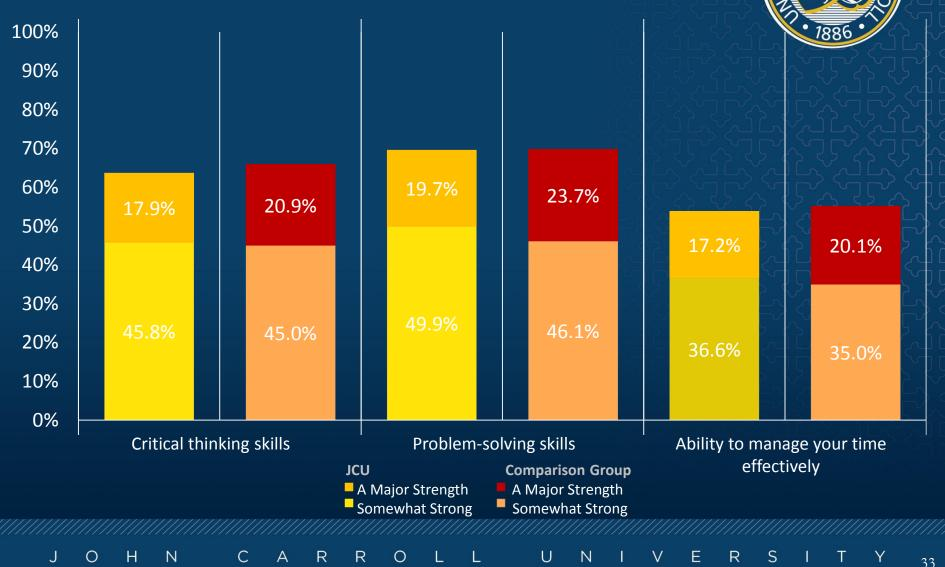
Think about your current abilities and tell us how strong or weak you believe you are in each of the following areas:



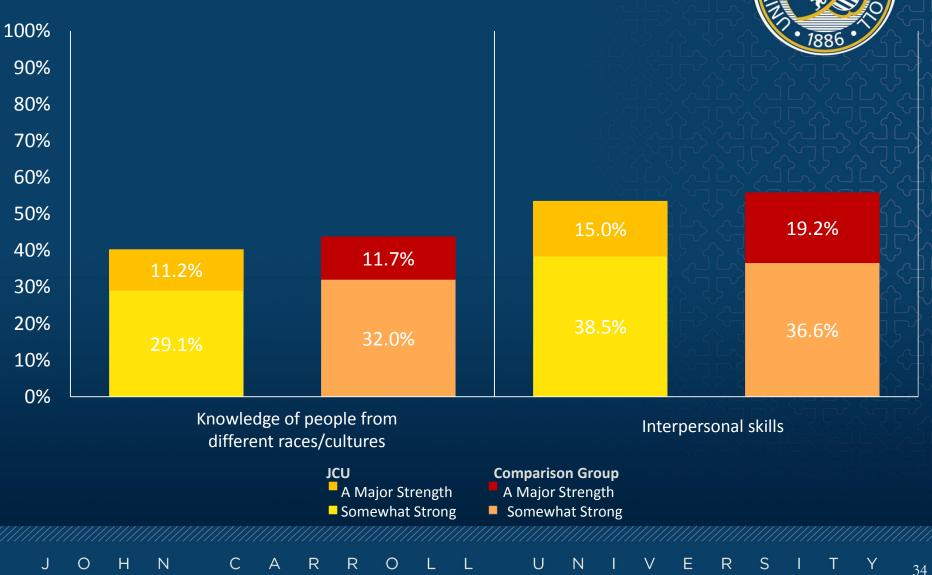
Think about your current abilities and tell us how strong or weak you believe you are in each of the following areas:



Think about your current abilities and tell us how strong or weak you believe you are in each of the following areas:



Think about your current abilities and tell us how strong or weak you believe you are in each of the following areas:





# Expectations for College: Major and Career

Understanding students' intended majors and career aspirations helps them plot an intentional and meaningful course of study.

## **Expectations: Intended Major**

R

 $\cap$ 

 $\cap$ 

н

N

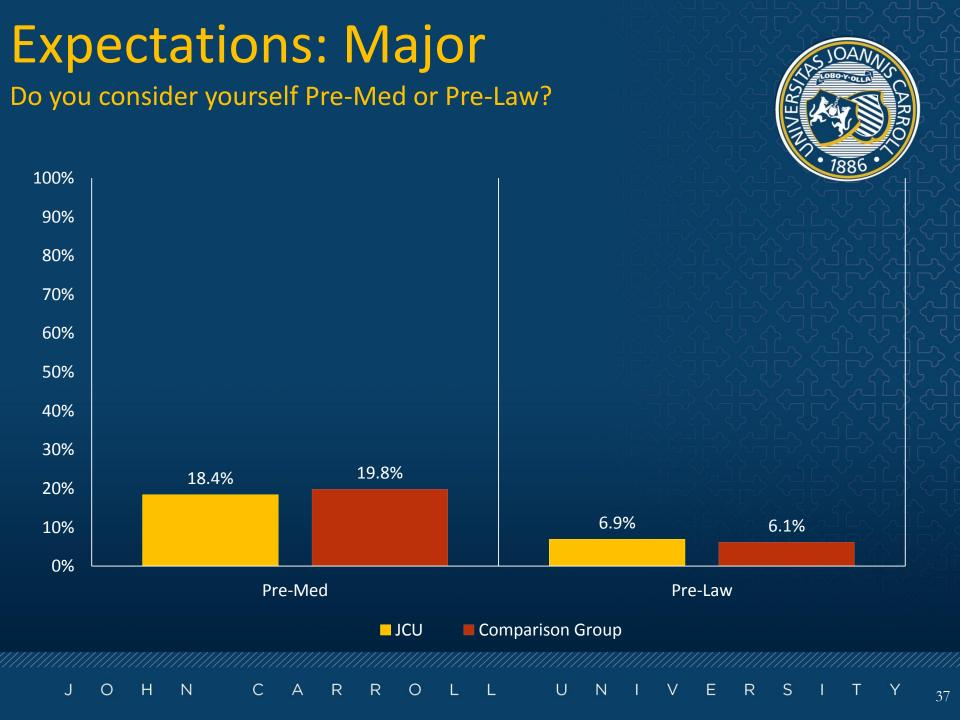


	JCU	Comp <u>Group</u>			Comp
Agriculture	0.1%	0.1%	Fine Arts	0.4%	) ( <b>0.6%</b> )
<b>Biological &amp; Life Sciences</b>	14.1%	14.0%	Mathematics or Computer Science	3.6%	12.8%
Business	40.1%		Physical Science	2.5%	
Education	5.0%		Social Science	7.6%	16.6%
Engineering	2.4%	8.5%	Justice and Security	0.8%	0.4%
English	1.3%	1.4%	Library Science	0.0%	0.0%
Health Professions	3.8%	13.6%	Other Non-technical	0.5%	1.0%
History or Political Science	2.9%	3.0%	Undecided	9.1%	9.9%
Arts & Humanities	5.6%	4.7%			

36

R

S



## **Expectations: Intended Career**

Η

Ir

La

Ν

Ν

R

S

S

S

C



	JCU	Comp
		<u>Group</u>
Agriculture/Natural Resources	0.3%	0.4%
Artist	2.9%	
Business	27.7%	21.6%
Business (Admin Assistant)	0.0%	0.1%
Clergy	1.6%	0.4%
College Faculty	0.3%	0.2%
Communications	3.1%	2.0%
Doctor (MD or DDS)	11.4%	12.0%
Education (elementary/secondary)	8.6%	6.3%
Engineer	1.0%	6.8%
Government	5.0%	2.1%

		Comp Group
lealth Professional	<b>7.3%</b>	7.8%
Iomemaker/Stay-at-Home Parent	1.0%	 0.9%
nformation Technology Professional	1.6%	) <b>1.9%</b>
awyer	3.5%	ിദ്ദേ%
Лilitary	3.9%	1.8%
lurse	0.7%	<b></b> 5.6%
Research Scientist	1.5%	2.2%
ervice Industry	0.1%	0.3%
killed worker	0.3%	0.1%
ocial/Non-Profit Services	0.9%	3.1%
Other	9.9%	7.8%

E

ЈОНИ

C A

R

R

 $\bigcirc$ 

L U

N

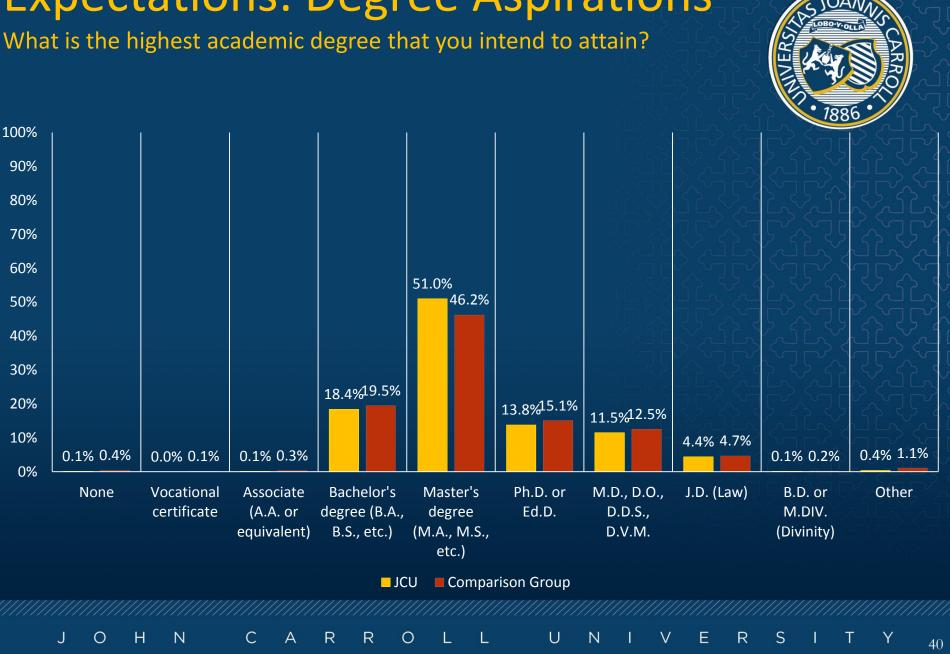
RSITY

#### 100% 89.3% 92.1% 90% 80% 70% 60% 50% 40% 30% 20% 6.0% 10% 4.0% 3.0% 1.5% 1.7% 0.6% 0.7% 0.2% 0.3% 0.5% 0.1% 0.0% 0% 2 3 4 5 6+ Do not plan to 1 graduate from this college JCU Comparison Group J $\bigcirc$ Н N R R $\bigcirc$ U N E R S С Д 39

### **Expectations:** Time to Degree

How many years do you expect it will take you to graduate from this college?





### **Expectations:** Degree Aspirations



### **Expectations for College Life**

Understanding students' expectations helps provide opportunities for students to grow intellectually, interpersonally and affectively.

#### **Expectations for College Life** What is your best guess as to the chances that you will: 100% 90% 80% 70% 38.9% 56.4% 48.0% 60% 46.2% 47.0% 38.0% 50% 40% 30% 20% 37.3% 36.9% 31.5% 10% 0% Participate in volunteer or Participate in a study abroad Discuss course content with community service work students outside of class program JCU **Comparison Group** Very Good Chance Very Good Chance Some Chance Some Chance н N N R $\cap$

