

John Carroll University College Senior Survey 2015 Results

Graduating Seniors

John Carroll University N=324

Catholic 4yr Colleges N=4,437

THE COLLEGE EXPERIENCE

Results from the College Senior Survey (CSS) connect academic, civic, and diversity outcomes with college experiences to examine the institutional impact of:

- Academic outcomes and experiences
- Co-curricular outcomes and experiences
- Diversity
- Future plans
- Satisfaction



Table of Contents

Demographics

Sex and Race/Ethnicity

Major

GPA

Finances

Academic Outcomes and Experiences

Habits of Mind

Pluralistic Orientation

Academic Self-Concept

Faculty Interaction: Mentorship

Guidance from Faculty

Academic Validation

General Interpersonal Validation

Academic Outcomes

Academic Enhancement Experiences

Active and Collaborative Learning

Written and Oral Communication

• <u>Co-Curricular Outcomes and Experiences</u>

Social Agency

Civic Engagement

Civic Awareness

Leadership

Positive Cross-Racial Interaction

Negative Cross-Racial Interaction

Sense of Belonging

Diversity

Health and Wellness

• Future Plans

• Satisfaction

Overall Satisfaction

Satisfaction with Coursework

Satisfaction with Academic Support and Courses

Satisfaction with Services and Community



A Note about CIRP Constructs

We use the CIRP constructs throughout this PowerPoint to help summarize important information about your students from the CSS.

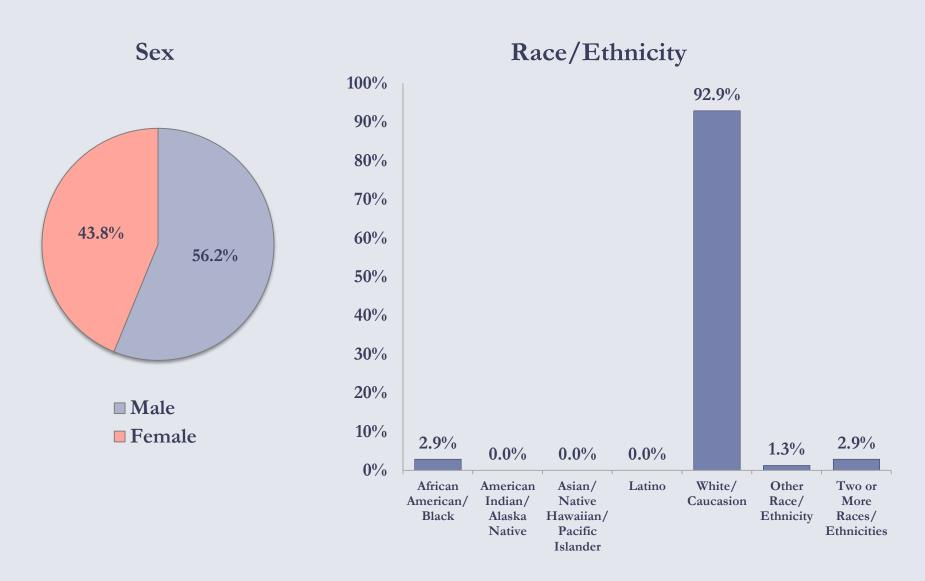
Constructs

Constructs statistically aggregate questions from CIRP surveys that tap into key features of the college experience. These student traits and institutional practices contribute to learning and development in college.

Longitudinal Constructs

Constructs that are included in the CIRP TFS and CSS that measure change in your student population over time.

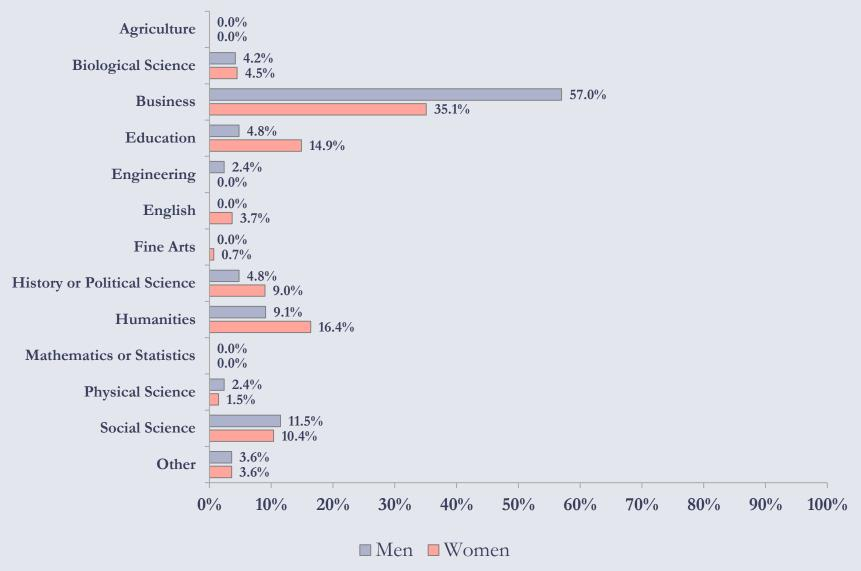




2015 College Senior Survey

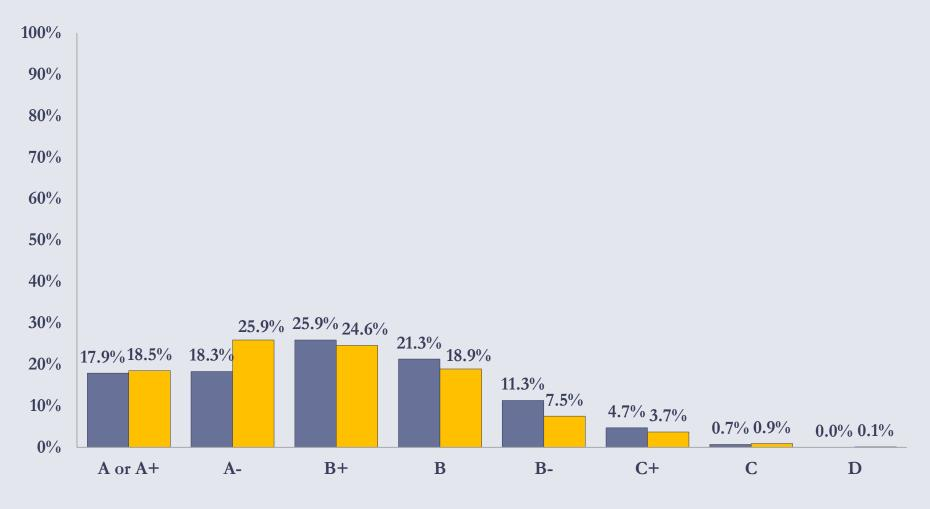


Primary Major (Aggregated)





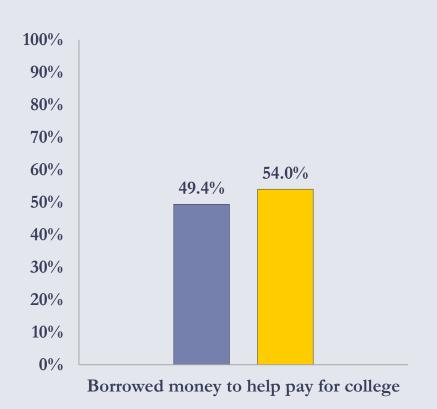
Overall GPA



■ Your Institution ■ Comparison Group



Finances



Median Amount Borrowed

Your Institution	\$30,000.00
Comparison Group	\$28,000.00

8

■ Your Institution ■ Comparison Group

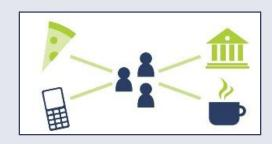


Finances
Sources of Funding for College Expenses



■ Your Institution ■ Comparison Group





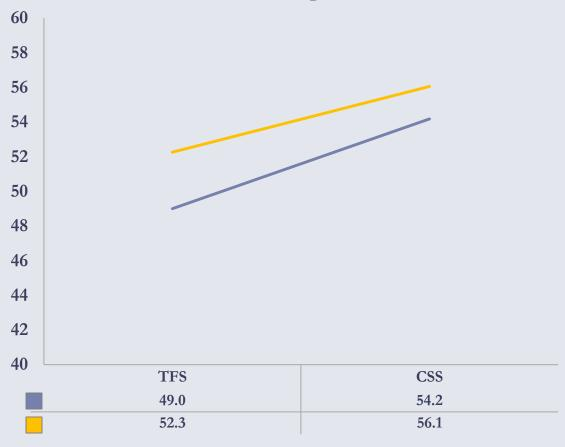
Academic Outcomes and Experiences

Students develop skills, knowledge, and abilities through their experiences both in and out of the classroom.



Habits of Mind

Habits of Mind is a unified measure of the behaviors and traits associated with academic success. These learning behaviors are seen as the foundation for lifelong learning.



Construct Items

- Support your opinions with a logical argument
- Seek solutions to problems and explain them to others
- Seek alternative solutions to a problem
- Evaluate the quality or reliability of information you received
- Ask questions in class
- Take a risk because you felt you had more to gain
- Seek feedback on your academic work
- Explore topics on your own, even though it was not required for a class
- Revise your papers to improve your writing
- Look up scientific research articles and resources
- Accept mistakes as part of the learning process

11

■ Your Institution ■ Comparison Group



Pluralistic Orientation

Pluralistic Orientation is a unified measure of skills and dispositions appropriate for living and working in a diverse society.



Construct Items

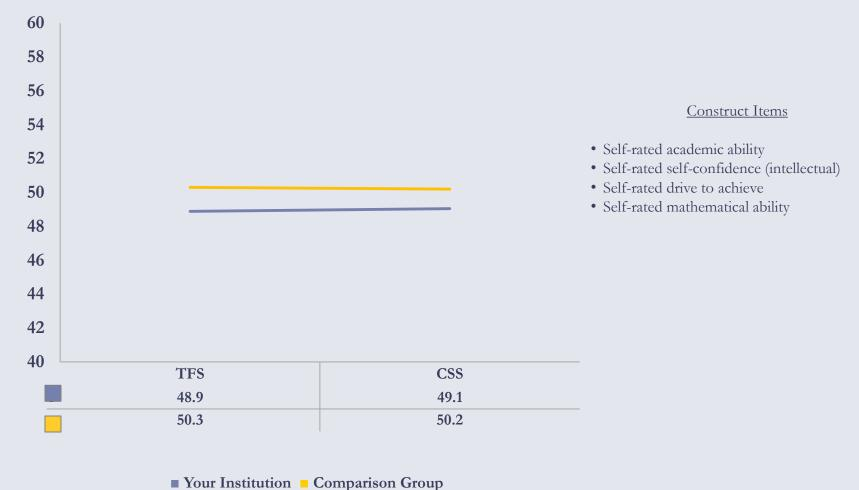
- Tolerance of others with different beliefs
- Ability to work cooperatively with diverse people
- Openness to having my own views challenged
- Ability to see the world from someone else's perspective
- Ability to discuss and negotiate controversial issues

■ Your Institution ■ Comparison Group



Academic Self-Concept

Self-awareness and confidence in academic environments help students learn by encouraging their intellectual inquiry. *Academic Self-Concept* is a unified measure of students' beliefs about their abilities and confidence in academic environments.



2015 College Senior Survey

Return to contents

13



Faculty Interaction

Faculty Interaction: Mentorship measures the extent to which students and faculty have mentoring relationships that foster both academic and personal support and guidance.



Construct Items

- Help in achieving your professional goals
- Advice and guidance about your educational program
- Emotional support and encouragement
- Feedback on your academic work (outside of grades)
- An opportunity to discuss coursework outside of class
- Encouragement to pursue graduate/professional study
- Help to improve your study skills
- A letter of recommendation
- An opportunity to work on a research project

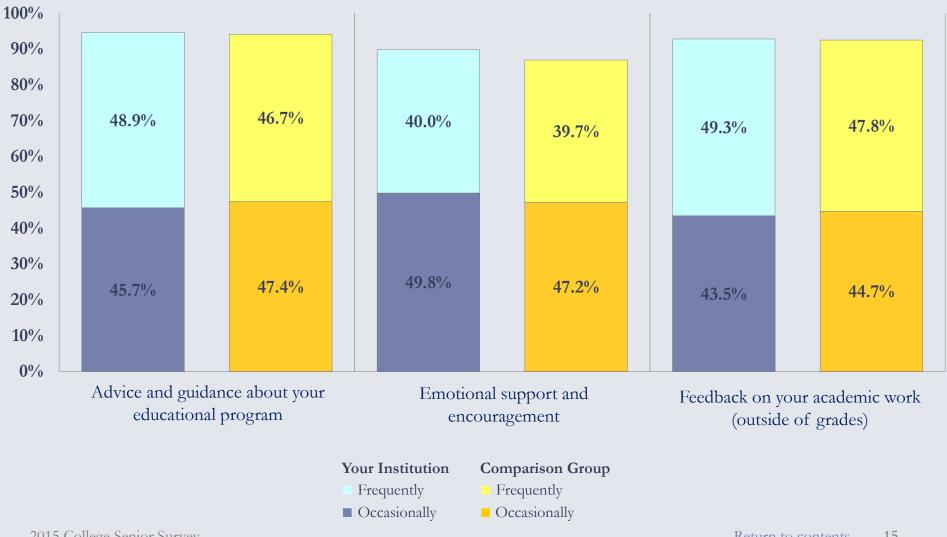
14

■ Your Institution ■ Comparison Group



Guidance from Faculty

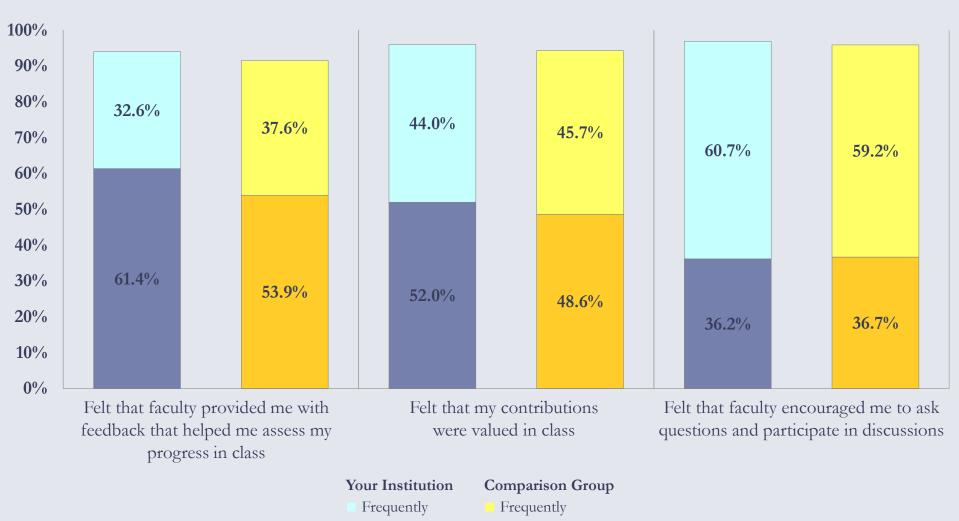
"How often have professors at your college provided you with..."





Academic Validation

Faculty interactions in the classroom can foster students' academic development. These items measure the extent to which students' view of faculty actions in class reflects concern for their academic success.



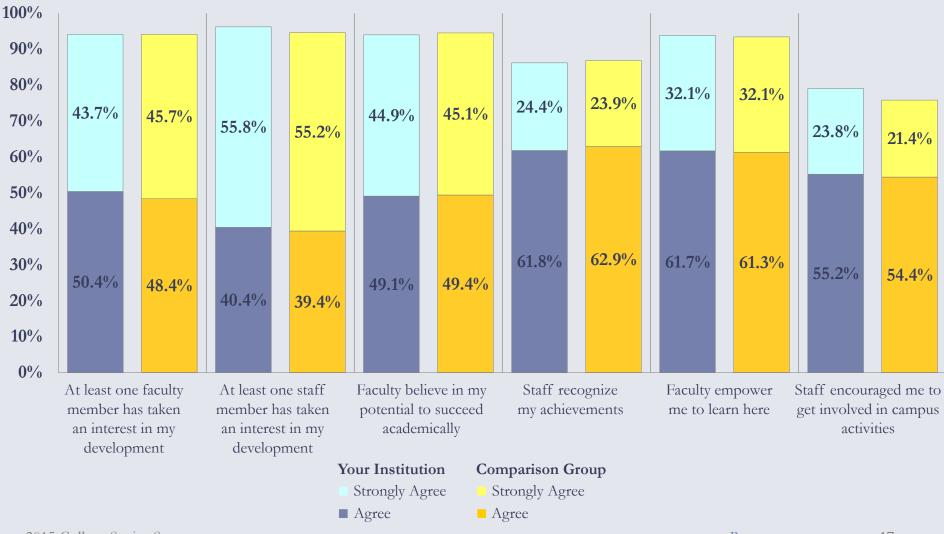
Occasionally

Occasionally



General Interpersonal Validation

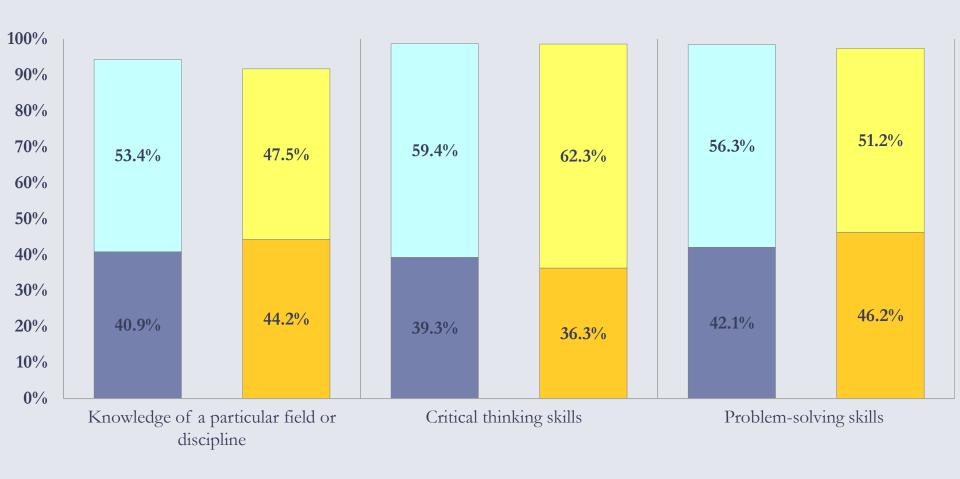
These items measure the extent to which students believe faculty and staff provide attention to their development.





Academic Outcomes

These items illustrate the extent to which students agree that this institution has contributed to their academic skills and abilities.



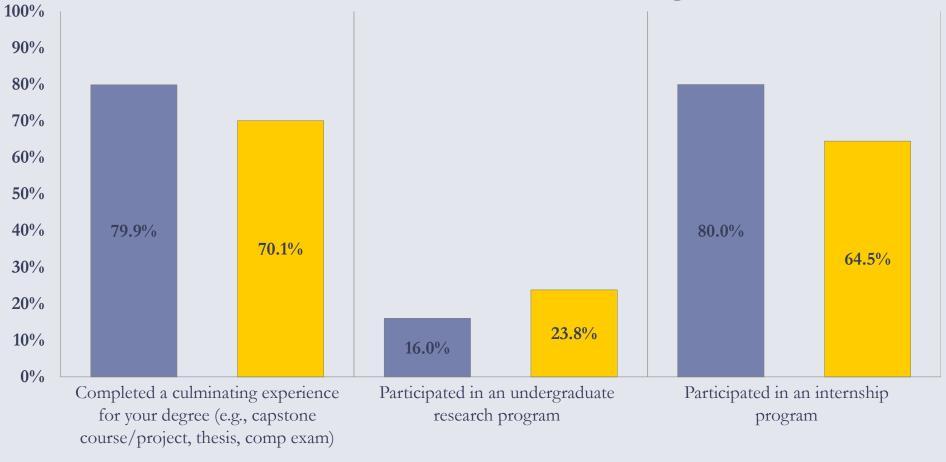
Your Institution Comparison Group

■ Strongly Agree ■ Agree Agree



Academic Enhancement Experiences

Opportunities to apply learning inside and outside the classroom augment students' academic involvement, allowing them to make meaningful intellectual connections and communicate their knowledge to others.

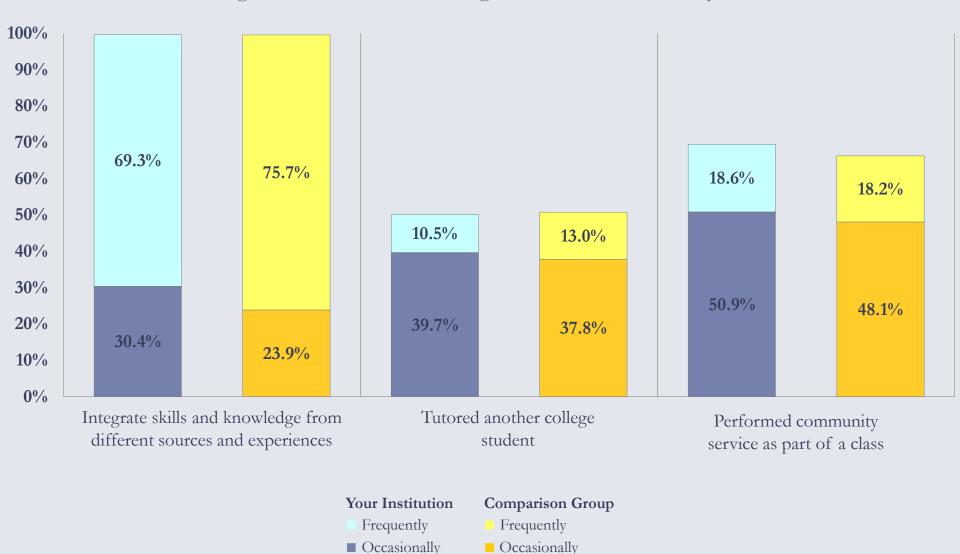


■ Your Institution ■ Comparison Group



Active and Collaborative Learning

These items illustrate the extent to which students have deepened their knowledge of course material through interaction with faculty and other students.

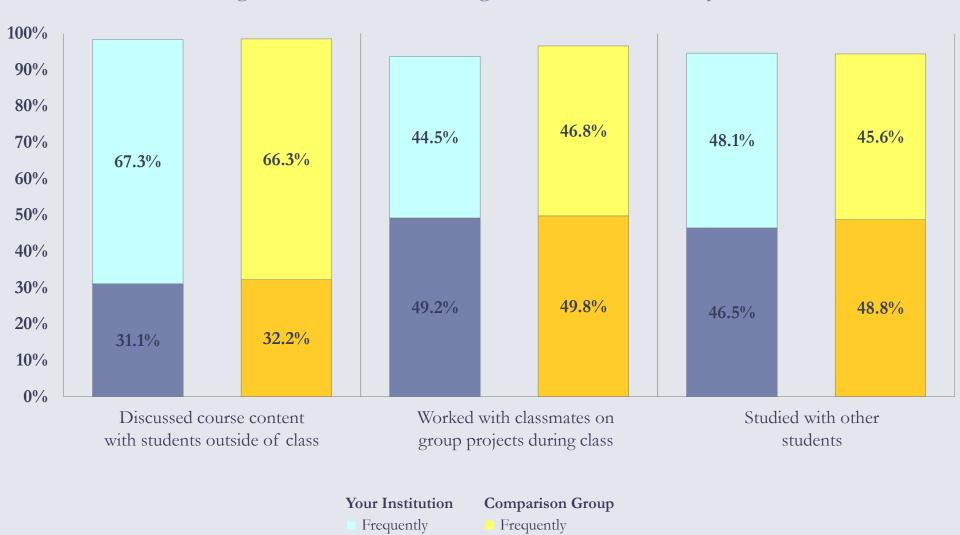


2015 College Senior Survey 20



Active and Collaborative Learning

These items illustrate the extent to which students have furthered their knowledge of course material through interaction with faculty and other students.



2015 College Senior Survey 21

Occasionally

Occasionally



Written and Oral Communication

Effective communication skills are essential prerequisites for success in today's world, both personally and professionally.



2015 College Senior Survey 22



Written and Oral Communication

Effective communication skills are essential prerequisites for success in today's world, both personally and professionally.



Your Institution Comparison Group

■ Highest 10% ■ Highest 10%

■ Above Average ■ Above Average





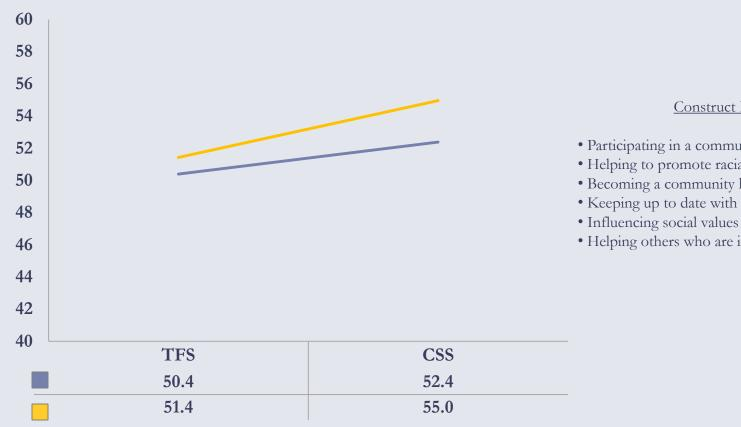
Co-Curricular Outcomes and Experiences

Co-curricular experiences provide opportunities for students to grow intellectually, interpersonally, and emotionally.



Social Agency

Activities and beliefs equip and empower students to create a world that is equitable, just, democratic, and sustainable. Social Agency measures the extent to which students value political and social involvement as a personal goal.



Construct Items

- Participating in a community action program
- Helping to promote racial understanding
- Becoming a community leader
- Keeping up to date with political affairs
- Helping others who are in difficulty

■ Your Institution ■ Comparison Group



Civic Engagement

Engaged citizens are a critical element in the functioning of our democratic society. Civic Engagement measures the extent to which students are motivated and involved in civic, electoral, and political activities.



Construct Items

- I am interested in seeking information about current social and political issues
- Publicly communicated your opinion about a cause (e.g., blog, email, petition)
- Worked on a local, state, or national political campaign
- Demonstrated for a cause (e.g., boycott, rally, protest)
- Goal: Keeping up to date with political affairs
- Goal: Influencing social values
- Helped raise money for a cause or campaign
- Performed volunteer or community service work

■ Your Institution ■ Comparison Group



Civic Awareness

The ability to evaluate, question, and develop solutions affecting local and global communities is an important skill. Civic Awareness measures students' understanding of the issues facing their community, nation, and the world.



Construct Items

- Understanding of national issues
- Understanding of global issues
- Understanding of the problems facing your community



Leadership

Leadership measures students' beliefs about their leadership development and capability, and their experiences as a leader.



Construct Items

- Self-rated ability in leadership abilities
- Self-rating in leadership ability
- I have effectively led a group to a common purpose

28

- Been a leader in an organization
- Participated in leadership training



Positive Cross-Racial Interaction

Contact with diverse peers allows students to gain valuable insights about themselves and others. *Positive Cross-Racial Interaction* is a unified measure of students' level of positive interaction with diverse peers.



Construct Items

- Had intellectual discussions outside of class
- Shared personal feelings and problems
- Dined or shared a meal
- Had meaningful and honest discussions about race/ethnic relations outside of class
- Studied or prepared for class
- Socialized or partied

2015 College Senior Survey 29



Negative Cross-Racial Interaction

Contact with diverse peers allows students to gain valuable insights about themselves and others. Negative Cross-Racial Interaction is a unified measure of students' level of negative interaction with diverse peers.



Construct Items

- Had tense, somewhat hostile interactions
- Felt insulted or threatened because of your race/ethnicity
- Had guarded, cautious interactions



Sense of Belonging

The campus community is a powerful source of influence on students' development. Sense of Belonging measures the extent to which students feel a sense of academic and social integration on campus.



Construct Items

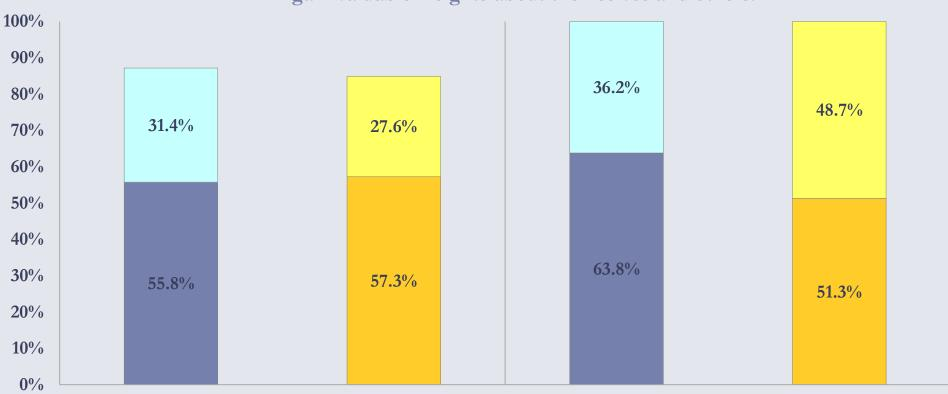
- I feel I am a member of this campus
- I feel a sense of belonging to this college
- I see myself as part of the campus community
- If asked, I would recommend this college to others

31



Diversity Outcomes

Contact with diverse students, faculty, and ideas allows students to gain valuable insights about themselves and others.



Knowledge of people from different races/cultures

Your Institution Comparison Group

Strongly Agree Strongly Agree

Agree Agree

Had a roommate of different race/ethnicity

Your Institution Comparison Group

Yes Yes

No No



Campus Climate and Diversity

A diverse and inclusive campus environment strengthens students' learning experiences and prepares them to participate in an increasingly diverse society.





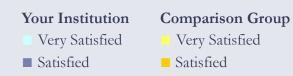
Satisfaction with Campus Diversity

A diverse campus—including students, faculty, and ideas—has a powerful impact on the student experience. These items gauge satisfaction with the diversity of the student body, faculty, and beliefs.



Respect for the expression of diverse beliefs

Racial/ethnic diversity of the student body





Health and Wellness

Students' physical and emotional well-being can affect many important aspects of the student experience, including academic performance and persistence. These items gauge student behaviors, attitudes, and experiences related to health and wellness.



2015 College Senior Survey <u>Return to contents</u> 35

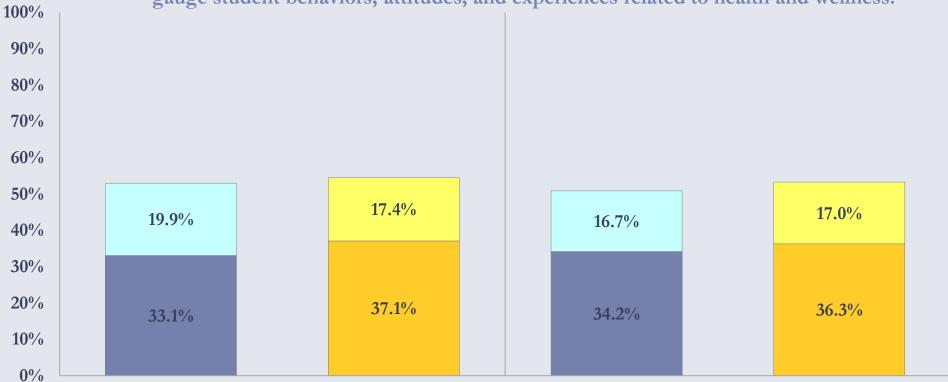
Occasionally

Occasionally




Health and Wellness

Students' physical and emotional well-being can affect many important aspects of the student experience, including academic performance and persistence. These items gauge student behaviors, attitudes, and experiences related to health and wellness.



Emotional health Physical health

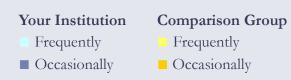




Health and Wellness

Students' physical and emotional well-being can affect many important aspects of the student experience, including academic performance and persistence. These items gauge student behaviors, attitudes, and experiences related to health and wellness.





2015 College Senior Survey 37





This section describes students' degree aspirations and career plans.

38

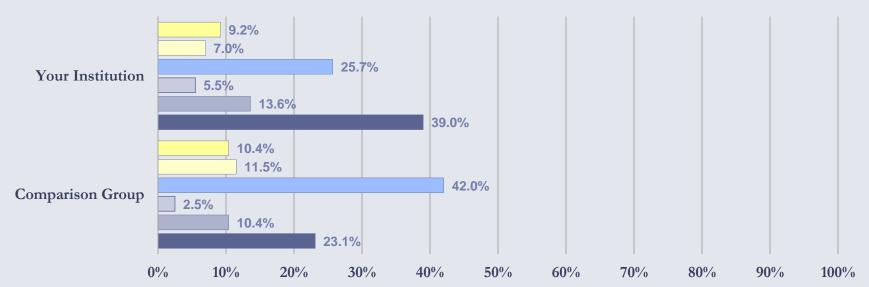
2015 College Senior Survey

Return to contents



	Your	Comp
Planned Primary Activity Fall 2015	<u>Inst</u>	Group
Working full-time	74.8%	74.3%
Working part-time	25.2%	31.6%

Current state of employment plans



- □ Not planning on employment this fall
- Looking, but no offers yet
- Currently considering an offer

- □ Not actively looking for a position
- Receieved an offer for a position but declined
- Accepted an offer of employment



Future Plans: Graduate/Professional School

Planned Activity Fall 2015	Your Inst	Comp Group
Attend graduate/professional school full-time	25.8%	18.5%
Attend graduate/professional school part-time	9.7%	11.4%
Current State of Educational Plans		
Accepted and will be attending in fall	19.6%	88.7%
Still awaiting responses, no acceptances	4.4%	28.1%
No plans to apply to school now or in the future	23.2%	1.2%

2015 College Senior Survey

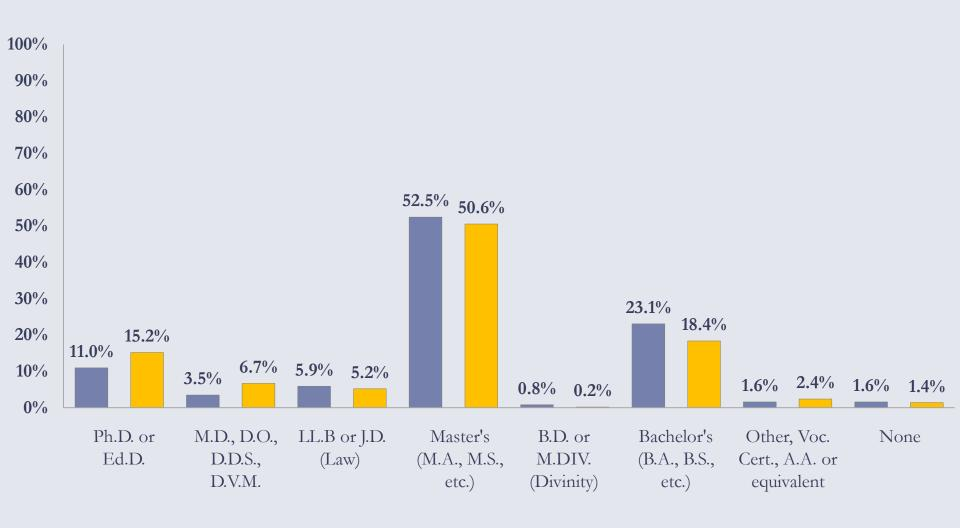
Return to contents

40



Degree Aspirations

Highest Degree Planned to Complete at Any Institution



■ Your Institution ■ Comparison Group

2015 College Senior Survey Return to contents 41



Probable Career/Occupation

	Your	Comp		Your	Comp
	<u>Inst</u>	<u>Group</u>		<u>Inst</u>	<u>Group</u>
Artist	4.5%	5.2%	Health professional	3.3%	5.4%
Business	37.9%	23.4%	Homemaker (full-time)	0.7%	0.2%
Business (clerical)	1.9%	1.7%	Lawyer	5.9%	4.4%
Clergy	0.4%	0.3%	Military (career)	0.7%	0.7%
College teacher	1.1%	1.4%	Nurse	0.4%	6.7%
Doctor (MD or DDS)	3.0%	5.8%	Research scientist	1.1%	2.0%
Education (elementary)	3.0%	3.3%	Social, welfare, recreation worker	0.7%	2.7%
Education (secondary)	7.4%	4.7%	Skilled worker	0.0%	0.1%
Engineer	0.4%	3.9%	Other	27.5%	27.8%
Farmer or forester	0.0%	0.2%	Undecided	0.0%	0.0%

2015 College Senior Survey 42



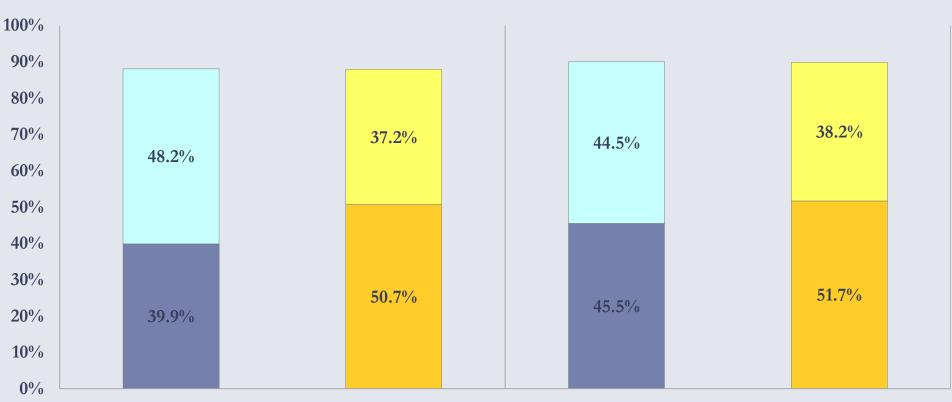
When thinking about your career path after college, how important are the following considerations:

(Percentages combine "Essential" and "Very Important" responses)

	Your Institution	Comparison Group	
Work/Life balance	89.9%	91.2%	
Stable, secure future	87.8%	87.6%	
Availability of jobs	81.6%	81.2%	
Ability to pay off debt	78.1%	78.5%	
Leadership potential	78.1%	73.6%	
Expression of personal values	68.5%	73.3%	
Opportunity for innovation	70.2%	69.7%	
Creativity and initiative	66.8%	65.2%	
High income potential	69.2%	63.3%	
Working for social change	45.3%	55.0%	
Social recognition or status	45.6%	39.7%	



Preparedness for Future Plans



Preparedness for employment after college

Preparedness for graduate or advanced education



2015 College Senior Survey Return to contents 44





Satisfaction

Understanding how students perceive their college experience identifies areas that are working well and sheds light on those that need improvement.



Overall Satisfaction

Overall Satisfaction measures students' satisfaction with the college experience.



Construct Items

- Overall college experience
- If you could make your college choice over, would still choose to enroll at your current college

46

• Overall quality of instruction

■ Your Institution ■ Comparison Group

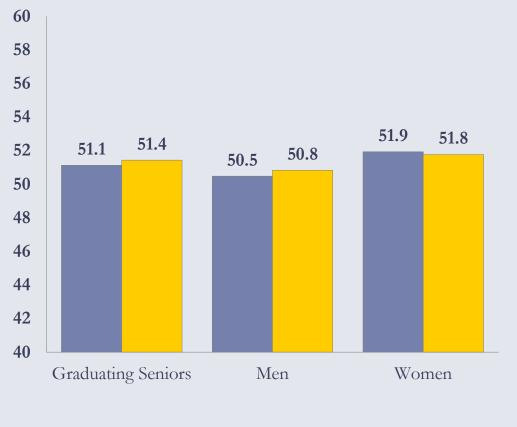
2015 College Senior Survey

Return to contents



Satisfaction with Coursework

Satisfaction with Coursework measures the extent to which students see their coursework as relevant, useful, and applicable to their academic success and future plans.



Construct Items

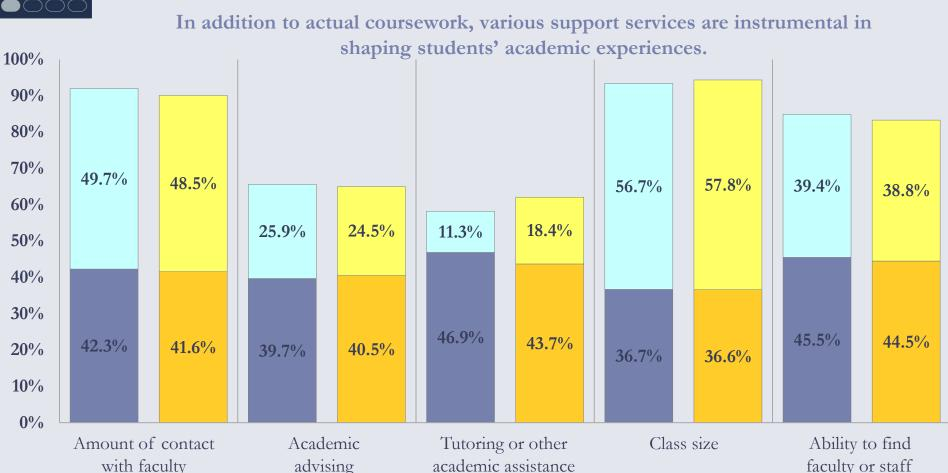
- Relevance of coursework to future career plans
- Relevance of coursework to everyday life
- Courses in your major field
- General education or core curriculum courses

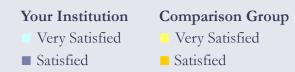
■ Your Institution ■ Comparison Group

2015 College Senior Survey Return to contents 47



Satisfaction with Academic Support and Courses



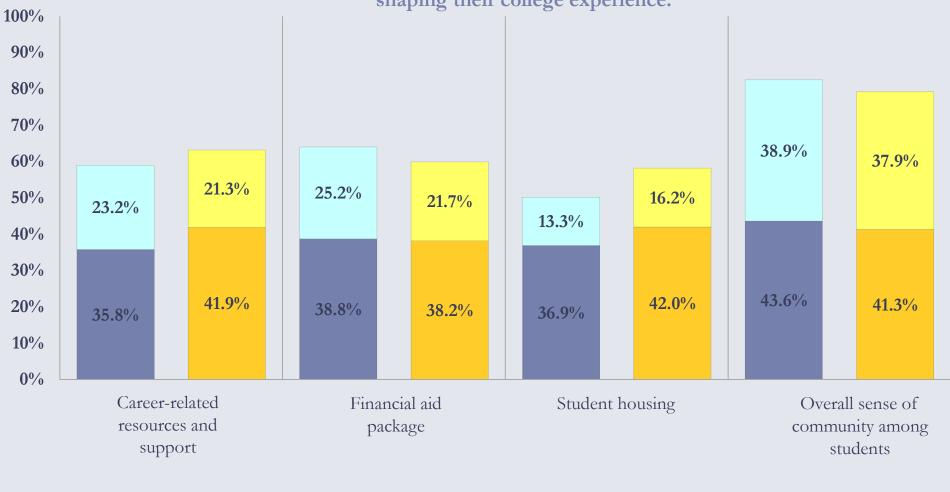


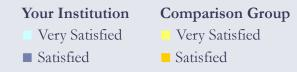
mentor



Satisfaction with Services and Community

Where students live and the support they receive are critical to shaping their college experience.

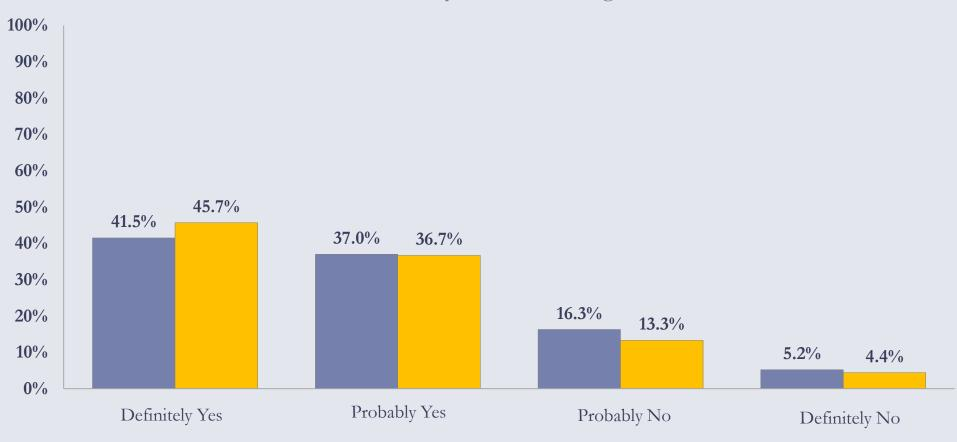






Overall Satisfaction

If you could make your college choice over, would you still choose to enroll at your current college?



■ Your Institution ■ Comparison Group

2015 College Senior Survey 50



The more you get to know your students, the better you can understand their needs.

For more information about HERI/CIRP Surveys

The Freshman Survey
Your First College Year Survey
Diverse Learning Environments Survey
College Senior Survey
The Faculty Survey

Please contact: heri@ucla.edu (310) 825-1925 www.heri.ucla.edu